
# **LEWIS**RETAIL CENTERS

**NOW LEASING** 

### Hamner Place

143,700 SF Neighborhood Center







#### **Project Overview**

+ 143,700 SF neighborhood center with excellent visibility and positioning on Schleisman Road and Hamner Avenue. Adjacent to Silverlakes Sports Complex with an estimated 1.7 million visitors per year. Large, established retail area with national and regional tenants. Anchor, pad and shop space available.

Eastvale is one of the newest cities in Western Riverside County.

Incorporated on October 1, 2010, Eastvale is recognized as one of the fastest-growing cities in the State of California.

Locally, Eastvale is recognized by niche.com as the #2 Best Place to Raise a Family in Riverside County.

#### Prime Location, Excellent Tenant Mix



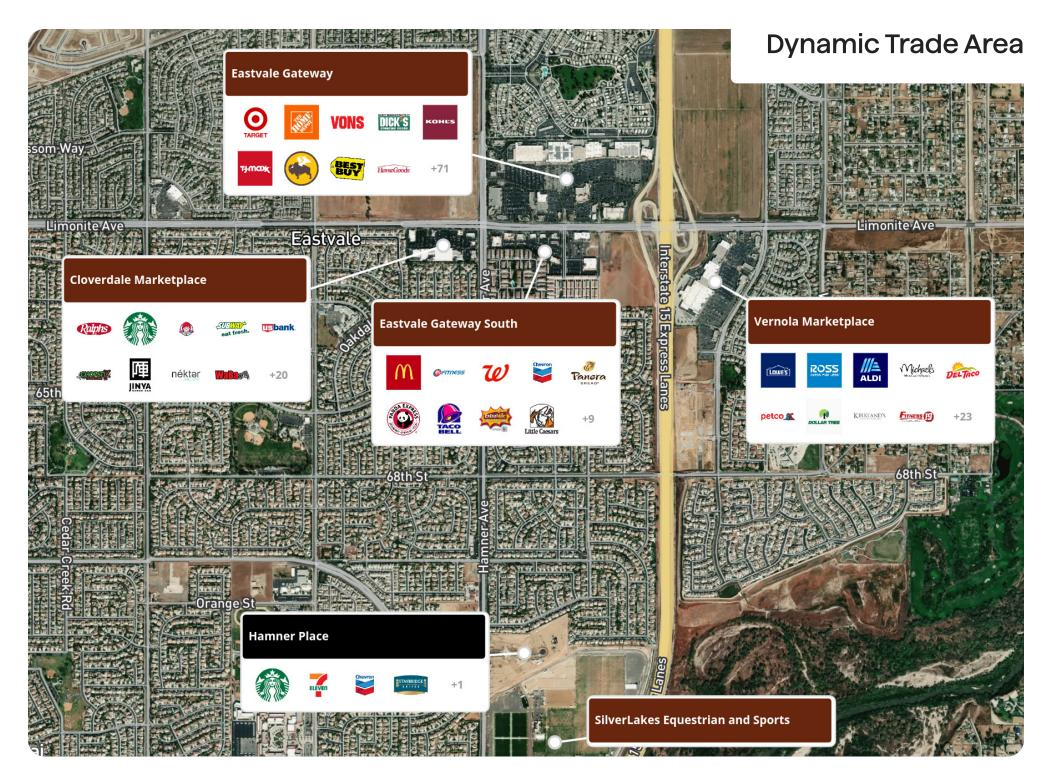
#### **Top 50**

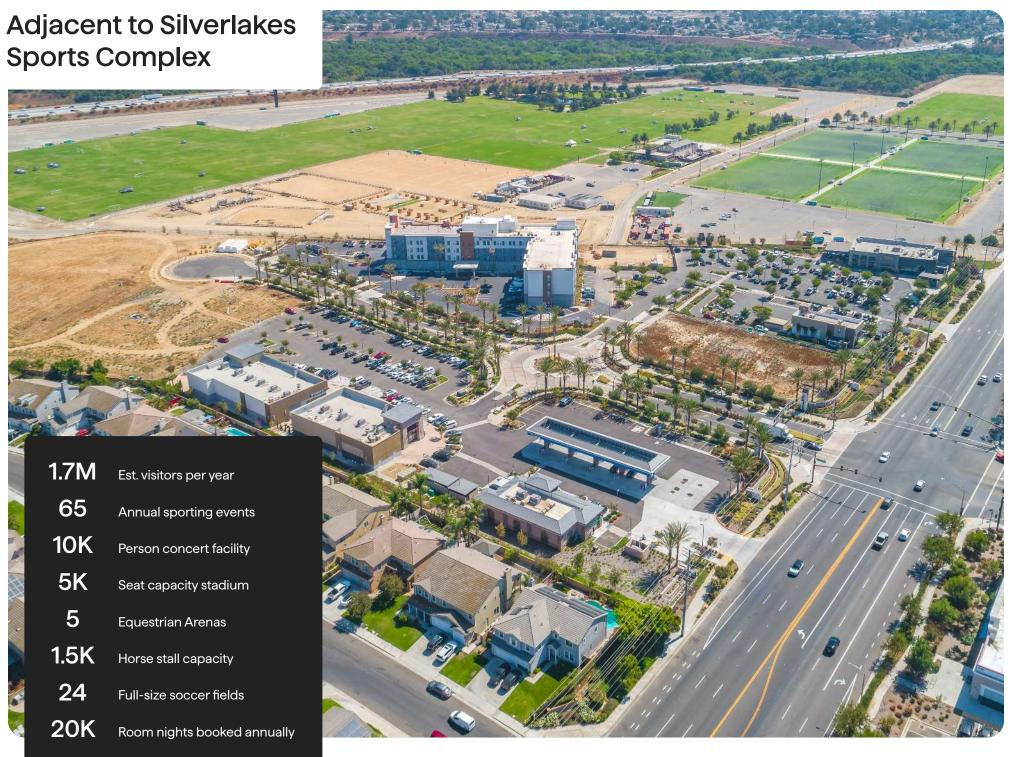
Eastvale is ranked nationally by Money.com as one of the Top 50 Best Places to Live in the US

### Traffic Counts

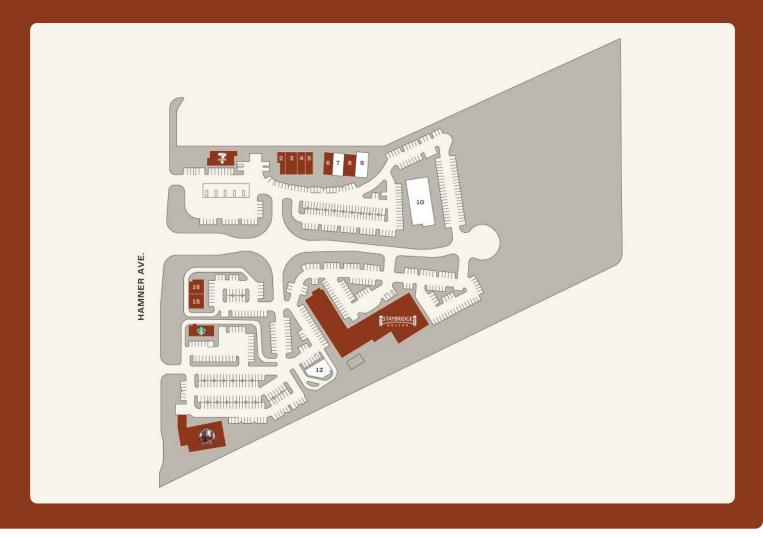
Hamner Ave: 22,849 CPD Schlesiman Rd: 12,640 CPD Interstate 15: 181,907 CPD

Demographics	2 Mile	3 Miles	5 miles
2021 Est. Population	60,581	99,095	234,210
2021 Est. Avg. HH Income Source: Sites USA 2021	\$131,360	\$128,854	\$109,867





### Site Plan



1	7-Eleven/Chevron
2	China Bros.
3	Venus Nails Salon
4	JT Aesthetic & Co
5	Cassidy's Corner Cafe
6	Tenmaya Japanese
7	AVAILABLE

8	Tutu Ballet School
9	AVAILABLE
10	AVAILABLE
11	Staybridge Suites
12	AVAILABLE
13	Heroes
14	Starbucks

- 15 Chipotle Bruster's Real Ice Cream











## **LEWIS**RETAIL CENTERS



Jeff Reenders (949) 640-6678 x 15 Jeff.Reenders@sra-re.com

Jim Clarkson (949) 302-6711 x 16 Jim.Clarkson@sra-re.com