

TOWN CENTER

— AT THE PRESERVE —

CHINO'S PREMIER SHOPPING DESTINATION.









THE TOWN CENTER AT THE PRESERVE

Is the most interesting retail destination in Chino designed to elevate lifestyles through engaging common areas, modern amenities and an eclectic mix of tenants.

This is the place to create meaningful connections and share new ideas while enjoying upbeat entertainment and events.

Stater Bros., Starbucks, Jersey Mike's, Chipotle and others are now open. There are a few remaining spaces available in this amazing line - up

PROJECT HIGHLIGHTS

- 146,800 SF modern community center with anchor, pad, shop and mixed-use space available
- Excellent visibility and positioning on Main Street in The Preserve at Chino
- In the heart of a master-planned residential community
- Adjacent multifamily housing, Homecoming at the Preserve, has an average house-hold income of \$105,552

DEMOGRAPHICS

	2 MILE	3 MILE	5 MILE
Residential Population	34,401	67,936	206,839
Avg. Household Income	\$152,932	\$173,463	\$160,550
College Education	70.5%	69%	64.8%

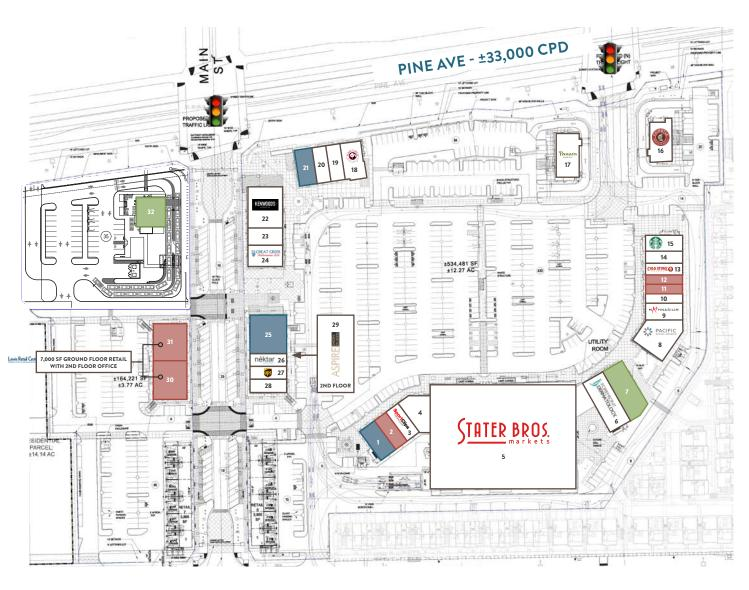




TOWN CENTER SITE PLAN



TENANT LIST					
#	Tenant		SF		
1	AVAILABLE		2,500		
2	AVAILABLE		1,868		
3	Sport Clips	NOW OPEN	1,134		
4	Herbal Nail & Spa		2,108		
5	Stater Bros. Market	NOW OPEN	46,109		
6	Forefront Dermatology	NOW OPEN	3,800		
7	Credit Union (Lease Pending)		3,700		
8	Pacific Dental	NOW OPEN	3,768		
9	Mathnasium	NOW OPEN	1,249		
10	Keen Eye Optometry		1,260		
11	AVAILABLE		1,260		
12	AVAILABLE		1,260		
13	Coldstone Creamery		1,071		
14	7 Miles Tea Lab	NOW OPEN	1,260		
15	Starbucks	NOW OPEN	1,763		
16	Chipotle	NOW OPEN	2,518		
17	Panera Bread	NOW OPEN	3,500		
18	Panda Express	NOW OPEN	2,205		
19	Wingstop	NOW OPEN	1,412		
_20	Jersey Mike's	NOW OPEN	1,386		
21	AVAILABLE		2,006		
22	Kenwood's Kitchen	NOW OPEN	4,710		
23	Poki Bowl		1,385		
24	The Great Greek		2,445		
25	AVAILABLE		4,091		
26	Nekter Juice Bar		1,280		
27	The UPS Store	NOW OPEN	1,280		
28	Champion Tae Kwon Do		1,674		
29	Aspire Salon Studios	NOW OPEN	7,825		
30	AVAILABLE		4,018		
31	AVAILABLE		3,250		
32	QSR Drive-Thru Lease Pending		2,691		





































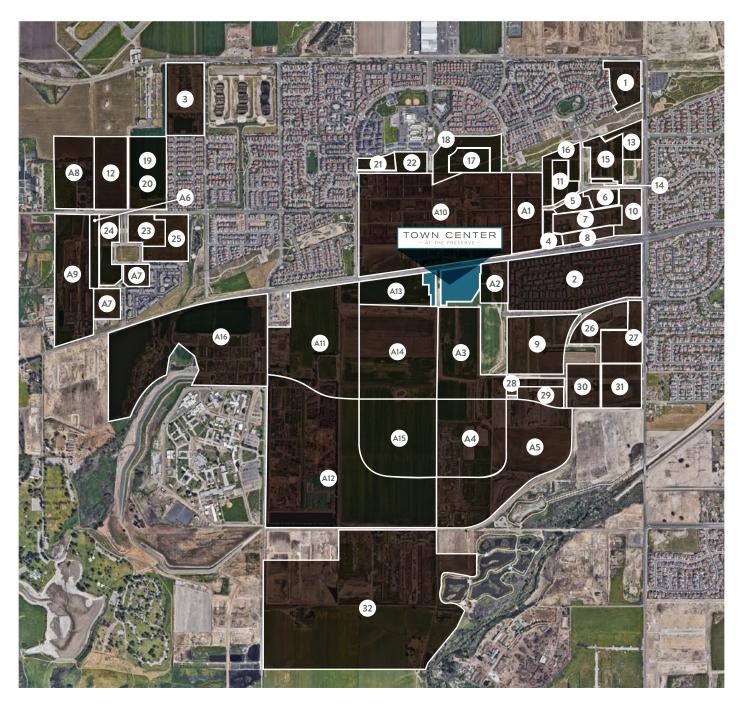








THE PRESERVE HOUSING STATUS







© 2024 Beta Agency, Inc. The information contained in this document (or provided verbally) has been obtained from sources believed reliable. While Beta Agency, Inc. and Owner does not doubt its accuracy, Beta Agency, Inc. and Owner have not verified it and makes no guarantee warranty or representation about it, it is your responsibility to independently confirm its accuracy. Any projections, opinions, assumptions, approximations or estimates used are for example only and do not represent the current or future characteristics or performance of the property. The value of this transaction to you depends on tax and other factors which should be evaluated by your tax, financial and legal advisors. You and your advisors should conduct a careful, independent investigation of the property to determine to your satisfaction the suitability of the property meet your needs.

	SOLD WITHIN LAST	3 YEARS	
#	Community	Total Units	Units Sold
1	Laurel Lane	70	Sold Out
2	Homecoming (Phases 1, 2, & 3)	799	Sold Out
3	Amelia (Stark)	110	Sold Out
4	Harvest Olive Grove	30	Sold Out
5	Heirloom	42	Sold Out
6	Harvest Olive Grove	27	Sold Out
7	Autumn Field/Harvest Orchards	82	Sold Out
8	Heirloom/Harvest Gardens	62	Sold Out
9	Homecoming (Phase 4)	454	Sold Out
10	Sunrise Harvest	56	Sold Out
11	Olive Grove II	55	Sold Out
	Prado	243	Sold Out
			Sold Out
13	Pineberry	68	
14	Pineberry	10	Sold Out
15	Vineyard	74	Sold Out
16	Summerfield	93	Sold Out
17	Hazel	133	Sold Out
18	lvy	134	Sold Out
21	Verbena	70	Sold Out
25	Monarch	76	Sold Out
Total		2,688	2,688
stimat	ted Population Increase Over The Last Three Yea	irs	7,105
	UNITS CURRENTLY BEIN	NG DEVELOPE	.D
#	Community	Total Units	Units Sold
12	Turnleaf	185	175
19	The Landings - Waypoint	94	65
20	The Landings - Crosswind	106	69
22	Morning Sun	106	91
23	Gardenside	116	89
24	Delia	123	111
26	Voyage @ Discovery Park	116	56
27	Discovery Park - Parklin	124	62
30	Discovery Park - Greenway	79	51
31w	Discovery Park - Driftstone	69	27
Total		1,118	796
	ted Population Increase In The Next Two Years		5,824
	UNITS COMING IN THE N	EXT 2 - 5 YEA	RS
	C	Tables	11.5.0.11
#	Community	Total Units	Units Sold
28	Discovery Park - Tr 20248	56	0
28 29	Discovery Park - Tr 20248 Discovery Park - Tr 20249	56 56	0
28 29 32	Discovery Park - Tr 20248 Discovery Park - Tr 20249 Rancho Miramonte	56 56 823	0 0 0
28 29 32 A1	Discovery Park - Tr 20248 Discovery Park - Tr 20249 Rancho Miramonte Fallon Crest Tr 19979	56 56 823 203	0 0 0
28 29 32 A1 A2	Discovery Park - Tr 20248 Discovery Park - Tr 20249 Rancho Miramonte Fallon Crest Tr 19979 Main Street Apartments & Live/Work	56 56 823 203 221	0 0 0 0
28 29 32 A1 A2 A3	Discovery Park - Tr 20248 Discovery Park - Tr 20249 Rancho Miramonte Fallon Crest Tr 19979 Main Street Apartments & Live/Work Preserve Block 9 (Rental Community)	56 56 823 203 221 210	0 0 0 0
28 29 32 A1 A2	Discovery Park - Tr 20248 Discovery Park - Tr 20249 Rancho Miramonte Fallon Crest Tr 19979 Main Street Apartments & Live/Work Preserve Block 9 (Rental Community) Preserve Block 11 - PA1	56 56 823 203 221	0 0 0 0
28 29 32 A1 A2 A3	Discovery Park - Tr 20248 Discovery Park - Tr 20249 Rancho Miramonte Fallon Crest Tr 19979 Main Street Apartments & Live/Work Preserve Block 9 (Rental Community)	56 56 823 203 221 210	0 0 0 0
28 29 32 A1 A2 A3 A4	Discovery Park - Tr 20248 Discovery Park - Tr 20249 Rancho Miramonte Fallon Crest Tr 19979 Main Street Apartments & Live/Work Preserve Block 9 (Rental Community) Preserve Block 11 - PA1	56 56 823 203 221 210 83	0 0 0 0 0
28 29 32 A1 A2 A3 A4 A4	Discovery Park - Tr 20248 Discovery Park - Tr 20249 Rancho Miramonte Fallon Crest Tr 19979 Main Street Apartments & Live/Work Preserve Block 9 (Rental Community) Preserve Block 11 - PA1 Preserve Block 11 - PA2	56 56 823 203 221 210 83 83	0 0 0 0 0 0
28 29 32 A1 A2 A3 A4 A4 A4	Discovery Park - Tr 20248 Discovery Park - Tr 20249 Rancho Miramonte Fallon Crest Tr 19979 Main Street Apartments & Live/Work Preserve Block 9 (Rental Community) Preserve Block 11 - PA1 Preserve Block 11 - PA2 Preserve Block 11 - PA2	56 56 823 203 221 210 83 83 62	0 0 0 0 0 0
28 29 32 A1 A2 A3 A4 A4 A4	Discovery Park - Tr 20248 Discovery Park - Tr 20249 Rancho Miramonte Fallon Crest Tr 19979 Main Street Apartments & Live/Work Preserve Block 9 (Rental Community) Preserve Block 11 - PA1 Preserve Block 11 - PA2 Preserve Block 11 - PA3 Preserve Block 11 - PA4	56 56 823 203 221 210 83 83 62 75	0 0 0 0 0 0 0
28 29 32 A1 A2 A3 A4 A4 A4 A4	Discovery Park - Tr 20248 Discovery Park - Tr 20249 Rancho Miramonte Fallon Crest Tr 19979 Main Street Apartments & Live/Work Preserve Block 9 (Rental Community) Preserve Block 11 - PA1 Preserve Block 11 - PA2 Preserve Block 11 - PA3 Preserve Block 11 - PA4 Preserve Block 11 - PA4	56 56 823 203 221 210 83 83 62 75	0 0 0 0 0 0 0 0
28 29 32 A1 A2 A3 A4 A4 A4 A4 A5	Discovery Park - Tr 20248 Discovery Park - Tr 20249 Rancho Miramonte Fallon Crest Tr 19979 Main Street Apartments & Live/Work Preserve Block 9 (Rental Community) Preserve Block 11 - PA1 Preserve Block 11 - PA2 Preserve Block 11 - PA3 Preserve Block 11 - PA4 Preserve Block 3 TTM 20446 Preserve Block 3 TTM 20447	56 56 823 203 221 210 83 83 62 75	0 0 0 0 0 0 0 0 0
28 29 32 A1 A2 A3 A4 A4 A4 A4 A5 A5	Discovery Park - Tr 20248 Discovery Park - Tr 20249 Rancho Miramonte Fallon Crest Tr 19979 Main Street Apartments & Live/Work Preserve Block 9 (Rental Community) Preserve Block 11 - PA1 Preserve Block 11 - PA2 Preserve Block 11 - PA4 Preserve Block 11 - PA4 Preserve Block 3 TIM 20446 Preserve Block 3 TIM 20447 Preserve Meadows Tr 20169 Preserve Meadows Tr 20169	56 56 823 203 221 210 83 83 62 75 114 54 26	0 0 0 0 0 0 0 0 0 0
28 29 32 A1 A2 A3 A4 A4 A4 A5 A5 A6 A7	Discovery Park - Tr 20248 Discovery Park - Tr 20249 Rancho Miramonte Fallon Crest Tr 19979 Main Street Apartments & Live/Work Preserve Block 9 (Rental Community) Preserve Block 11 - PA1 Preserve Block 11 - PA2 Preserve Block 11 - PA4 Preserve Block 11 - PA4 Preserve Block 3 TTM 20446 Preserve Block 3 TTM 20447 Preserve Meadows Tr 20169 Preserve Meadows Tr 20173/20271 Tr 20247 Lily & Lotus at Orchard Park	56 56 823 203 221 210 83 83 62 75 114 54 26 153 168	0 0 0 0 0 0 0 0 0 0
28 29 32 A1 A2 A3 A4 A4 A4 A5 A5 A6 A7 A8 A9	Discovery Park - Tr 20248 Discovery Park - Tr 20249 Rancho Miramonte Fallon Crest Tr 19979 Main Street Apartments & Live/Work Preserve Block 9 (Rental Community) Preserve Block 11 - PA1 Preserve Block 11 - PA2 Preserve Block 11 - PA4 Preserve Block 11 - PA4 Preserve Block 3 TTM 20446 Preserve Block 3 TTM 20447 Preserve Meadows Tr 20169 Preserve Meadows Tr 20169 Preserve Meadows Tr 20173/20271 Tr 20247 Lily & Lotus at Orchard Park Marquer Site	56 56 823 203 221 210 83 83 62 75 114 54 26 153 168 552	0 0 0 0 0 0 0 0 0 0 0
28 29 32 A1 A2 A3 A4 A4 A4 A5 A5 A6 A7	Discovery Park - Tr 20248 Discovery Park - Tr 20249 Rancho Miramonte Fallon Crest Tr 19979 Main Street Apartments & Live/Work Preserve Block 9 (Rental Community) Preserve Block 11 - PA1 Preserve Block 11 - PA2 Preserve Block 11 - PA4 Preserve Block 11 - PA4 Preserve Block 3 TTM 20446 Preserve Block 3 TTM 20447 Preserve Meadows Tr 20169 Preserve Meadows Tr 20173/20271 Tr 20247 Lily & Lotus at Orchard Park	56 56 823 203 221 210 83 83 62 75 114 54 26 153 168	0 0 0 0 0 0 0 0 0 0

A12 Preserve Block 2 A13 Preserve Block 6 A14 Preserve Block 8 A15 Preserve Block 10

THE PRESERVE NON-HOUSING DEVELOPMENTS



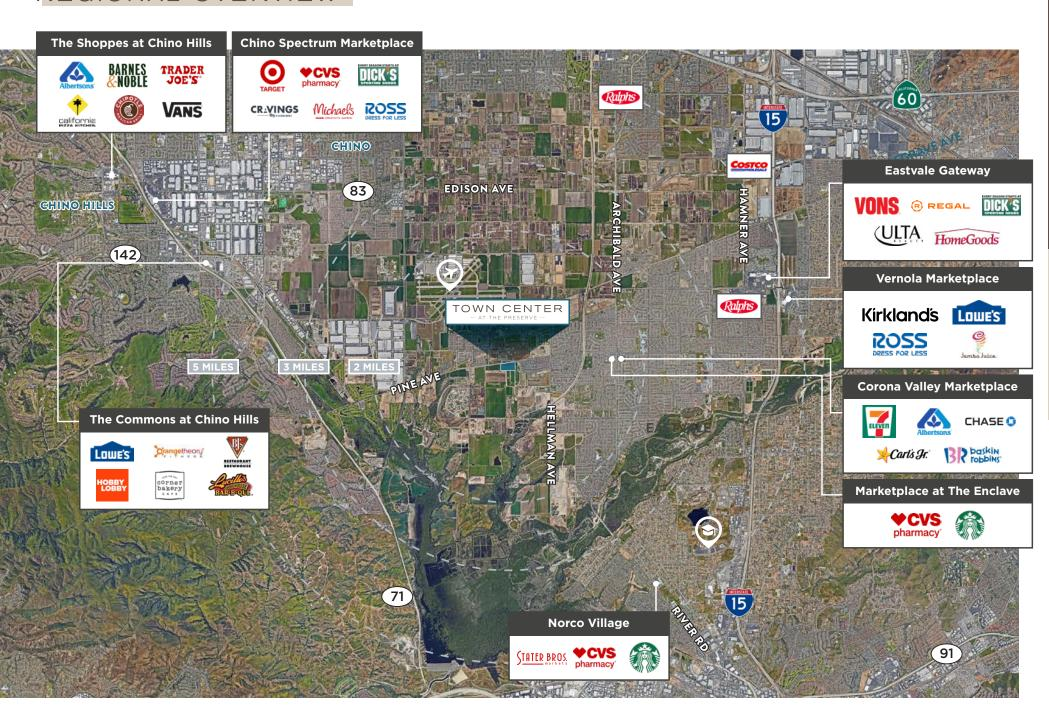
	NON-RESIDENTIAL DEVELOPMENTS			
#	Name	SF		
1	Watson Sites North of Kimball	3,872,000		
2	Alere Business Center	362,626		
3	Altitude Business Center (w/ In-N-Out)	1,218,400		
4	Sares Regis - Kimball Business Park	1,203,050		
Total		6,656,076		







REGIONAL OVERVIEW







DEDICATED MARKETING SUITE

Each tenant that leases space at a Lewis Retail property receives access to the Lewis Dedicated Marketing Suite. Our services have been tailored to helping businesses succeed, grow, and thrive within their communities.

THE LEWIS DIFFERENCE

(20K)

LEWIS RESIDENTIAL ACCESS

Over 20,000 community residents for promotions, sales & events

(14K

LEWIS VIP CARD PROGRAM

Over 14,000 cards created annually for Lewis residents & employees

(5K)

DIRECT MAIL ADVERTISING

Twice per year Lewis sends an average of 5,000 pieces with a 13% response rate

(1.5K

PROPERTY WEBSITES

Over 1,500 average page views per month for each Lewis Retail center

TARGETED DIGITAL ADVERTISING



32%

EMAIL CAMPAIGN Average Open Rate

9K
FACEBOOK POST
Average Reach



15K

GOOGLE MY BUSINESS Average Monthly Views



- AT THE PRESERVE -

LEWIS RETAIL CENTERS

1156 N. Mountain Avenue Upland, CA 91786

e: retailinfo@lewismc.com p: 909-946-7518

LewisRetailCenters.com

beta.

RICHARD RIZIKA

Lic. 01044064 **p:** 310-430-7790

p: 310-430-7/90

e: Richard.Rizika@BetaAgency.com

RANDI COHEN

Lic. 02135211

p: 424-499-0018

e: Randi.Cohen@BetaAgency.com

©2024 Beta Agency, Inc. The information contained in this document (or provided verbally) has been obtained from sources believed reliable. While Beta Agency, Inc. and Owner does not doubt its accuracy, Beta Agency, Inc. and Owner have not verified it and makes no guarantee warranty or representation about it. It is your responsibility to independently confirm its accuracy. Any projections, opinions, assumptions, approximations or estimates used are for example only and do not represent the current or future characteristics or performance of the property. The value of this transaction to you depends on tax and other factors which should be evaluated by your tax, financial and legal advisors. You and your advisors should conduct a careful, independent investigation of the property to determine to your satisfaction the suitability of the property meet your needs.